

# **#717A-DC Cabinet Door Clamp**


# Clamp and Square 100+ Stile and Rail Cabinet Doors Per Shift with JLT





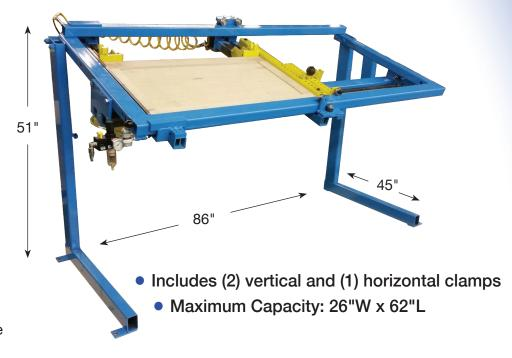
### **Protect MDF Doors**


JLT Door Clamps are designed to clamp and square MDF or HDF doors as well. The UHMW Border Kit will protect the door. Optional accessory.



## Guaranteed **Square**


**Every JLT Door Clamp** comes pre-squared from our factory, ensuring precision.





# **Heavy Duty** Construction

Designed with welded plate steel and tubing, the JLT Door Clamp will last through years of clamping and squaring doors.



# Quick Changeovers

With the JLT Trident Pin System, this intuitive feature allows for quick changeovers between door sizes for speed and efficiency.

For more information, call 845-452-3780 jamesItaylor.com bryan@jamesItaylor.com

